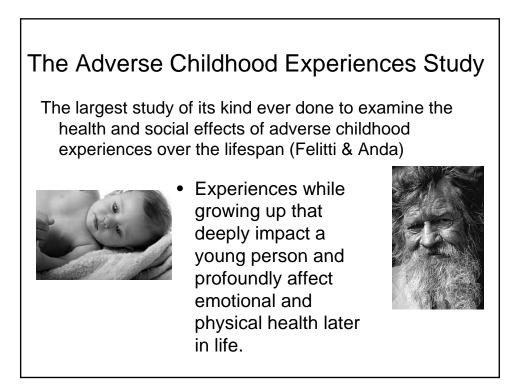
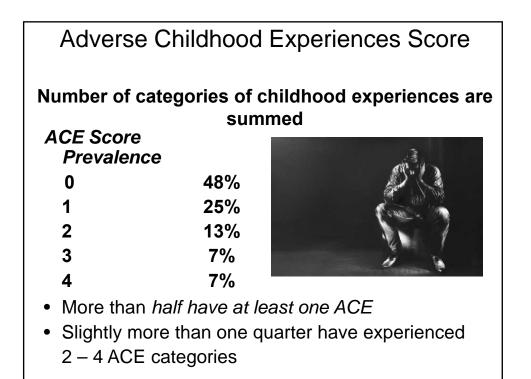
### Prevalence of Adverse Childhood Experiences (ACEs) among Homeless People

Presented by Heather Larkin, & Jihyun(Gina) Park, MSW



1

Categories of Adverse Childh	ood Experiences
Abuse, by Category	Category
	Prevalence (%)
<ul> <li>Psychological (by parents)</li> </ul>	11%
<ul> <li>Physical (by parents)</li> </ul>	11%
<ul> <li>Sexual (anyone)</li> </ul>	22%
Household Dysfunction, by Ca	tegory
<ul> <li>Substance Abuse in family</li> </ul>	26%
<ul> <li>Mental Illness in family</li> </ul>	19%
<ul> <li>Domestic Violence</li> </ul>	13%
<ul> <li>Imprisoned Household Member</li> </ul>	r 3%
<ul> <li>Loss of parent</li> </ul>	23%



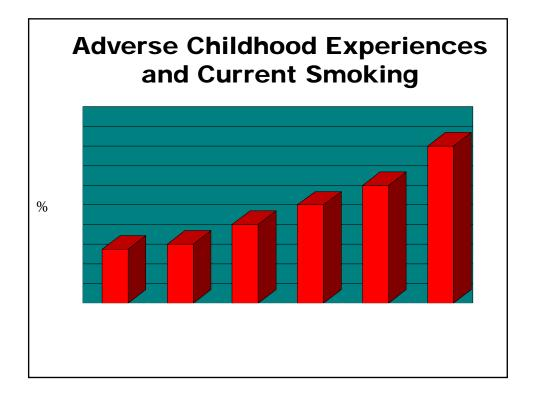
## The Adverse Childhood Experiences (ACE) Study

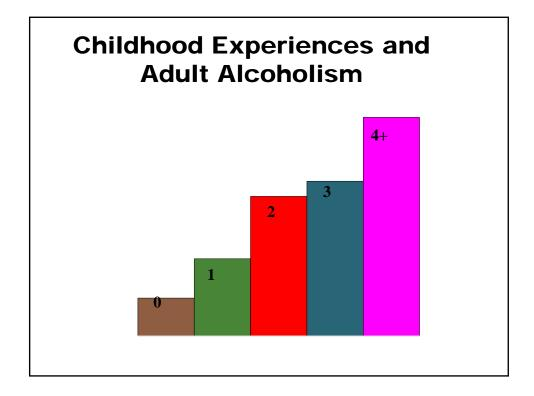
#### Summary of Findings:

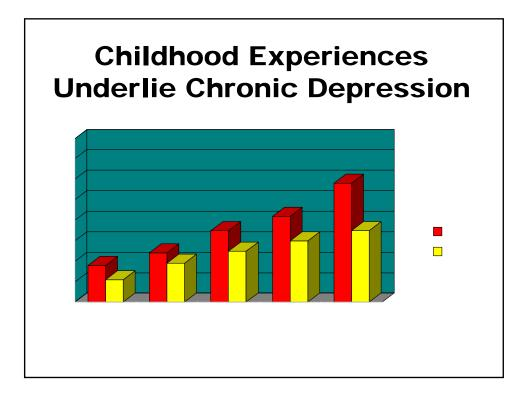
- Adverse Childhood Experiences (ACEs) are very common
- ACEs are strong predictors of adult health risks and disease

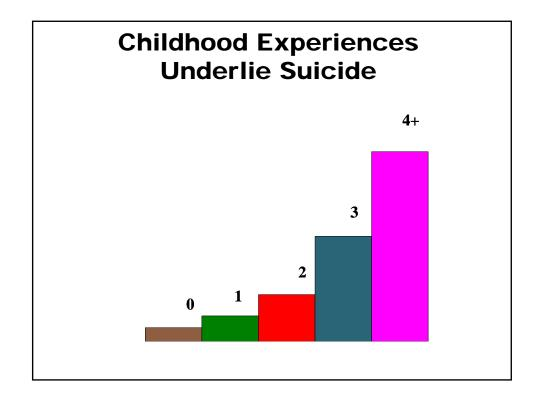


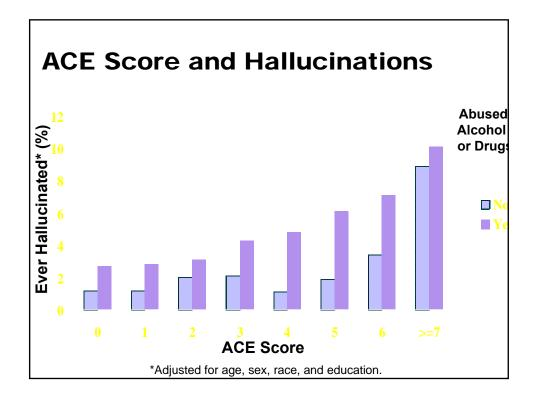
- ACEs are implicated in *the 10 leading causes of death in the U.S.!*
- "I was actually stunned and I wept over what I saw." ACEs researcher Rob Anda, M.D.
- Virtually every study shows that ACEs are strong predictors of homelessness (Burt, 2001)

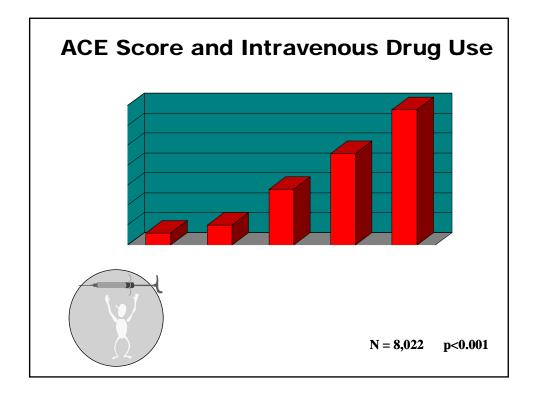


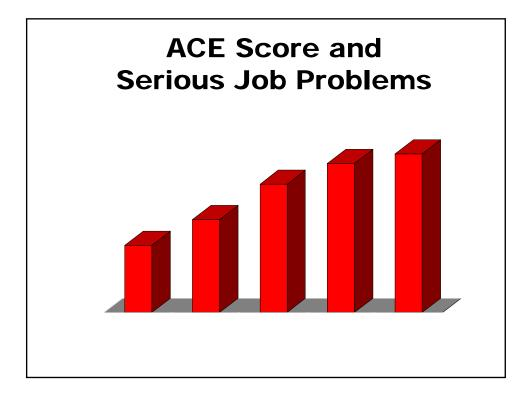


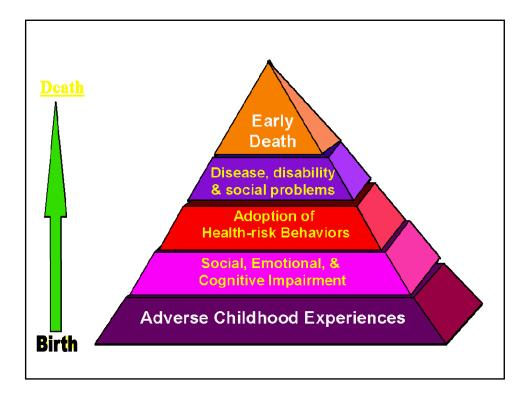


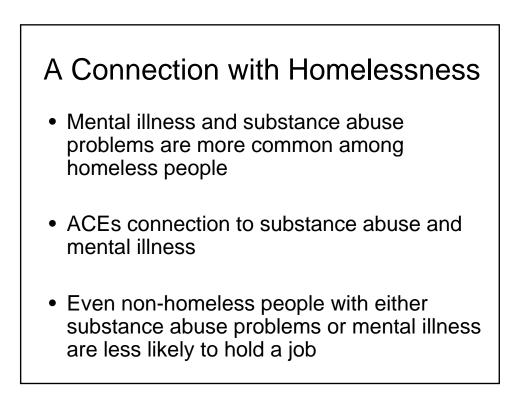












#### UAlbany SSW: ACEs & Homeless People

- The problem addressed in this proposal concerns the difficult nature of homelessness, its human and economic costs, and its uncertain origins
- Importance of the social work perspective

#### ACE & Homelessness

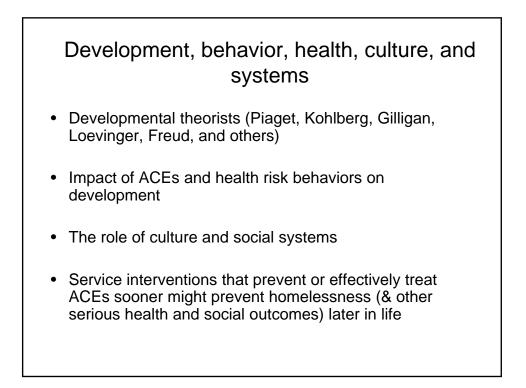
 Clarify the role of ACEs among homeless people

- Future intervention research

- Service utilization history
  - Prevention of homelessness

# Person-in-Environment: A complex interplay of risk and resources

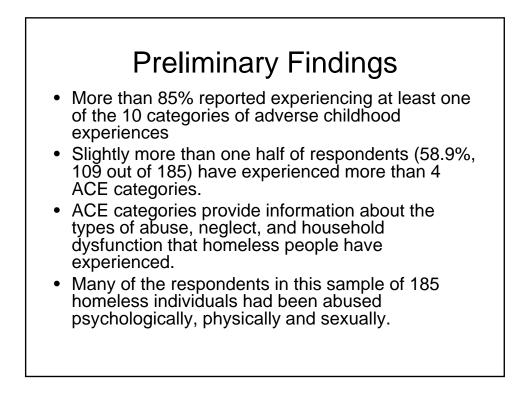
ACE impact on developing self (overwhelming feelings, activation of defense mechanisms, etc.)	Health Risk Behaviors (substance abuse, sexual and other risk-taking, etc.) Medical problems (both short & long-term) Changes in developing brain DUAL
COLL	ECTIVE
COLL Family meanings	ECTIVE Family relational system/ACEs
Family meanings	Family relational system/ACEs
Family meanings Cultural values	Family relational system/ACEs Social violence Health, Mental health, & Substance abuse

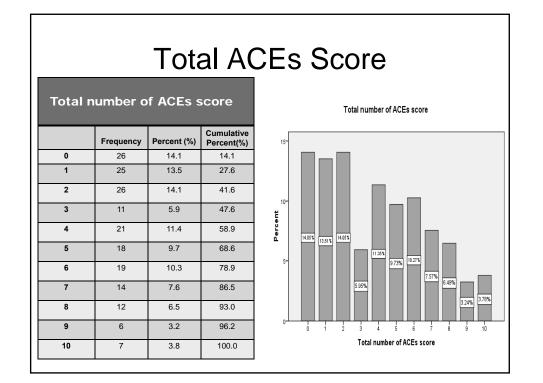


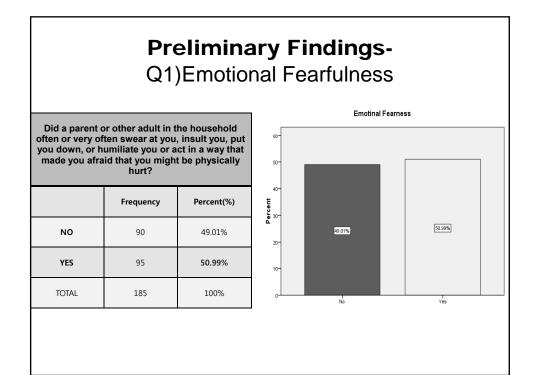


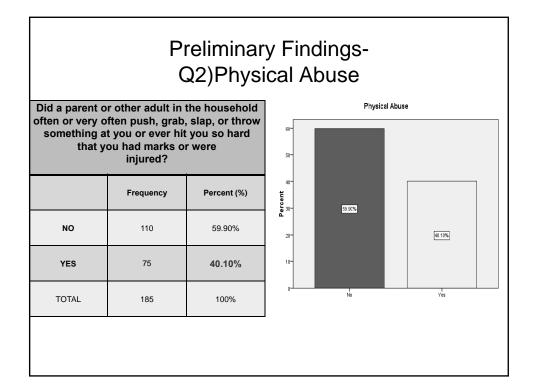
- Design: cross-sectional study
- Sample: 185 homeless people from 2 comprehensive homeless service agencies

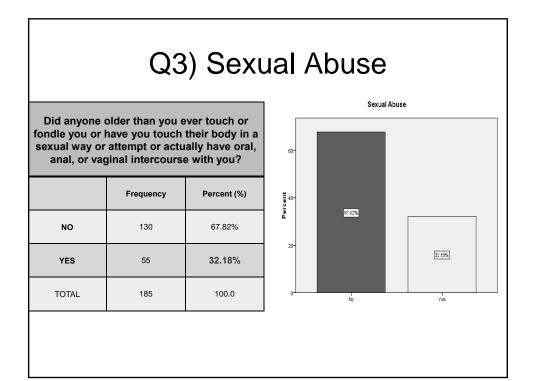
   The Committee on the Shelterless (COTS) in Petaluma, CA
   Interfaith Partnership for the Homeless (IPH) in Albany, NY.
- Purpose: reveal prevalence and some common characteristics of homeless people in terms of ACEs categories and service utilization

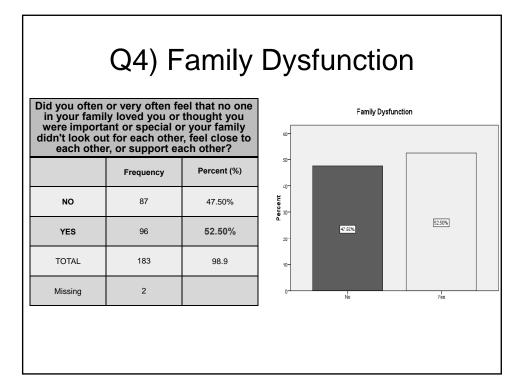


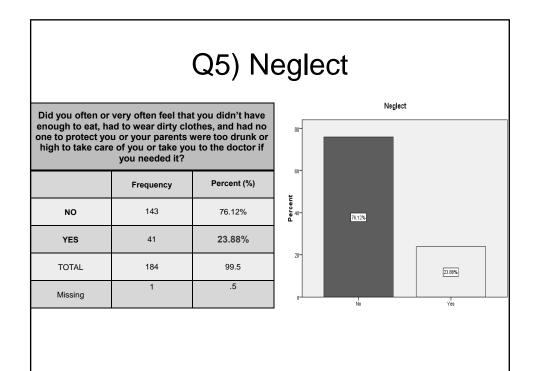




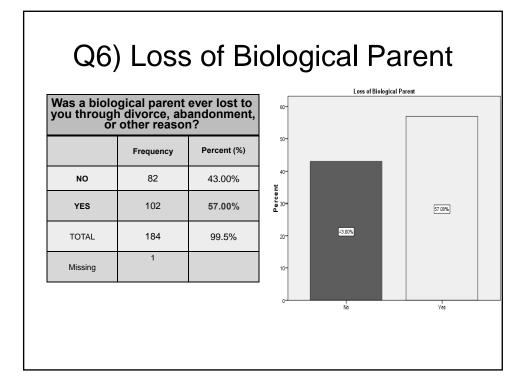


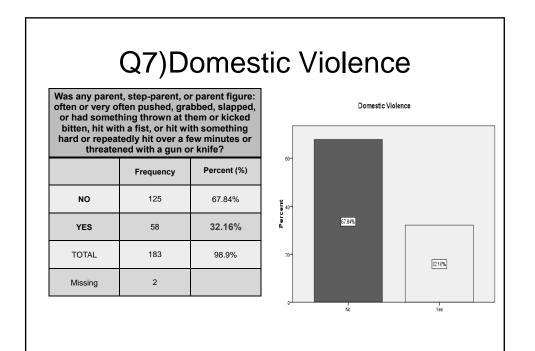


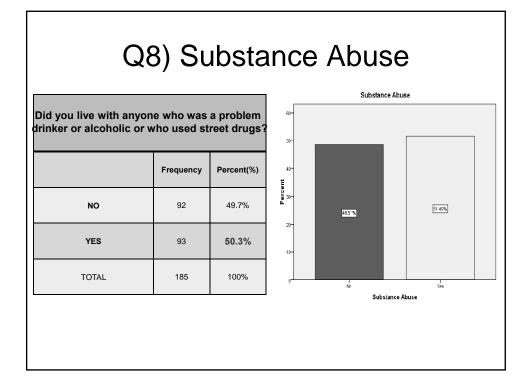


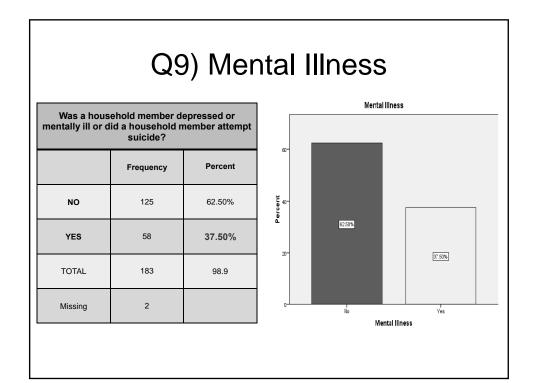


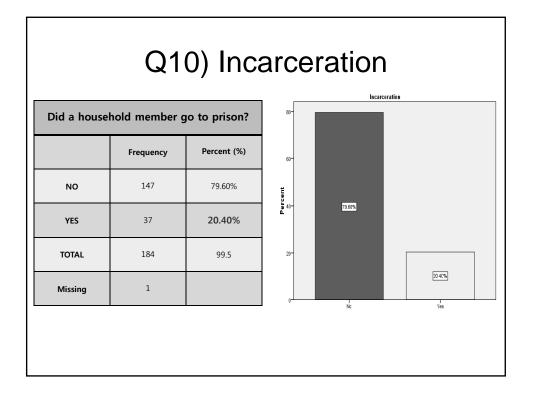
13

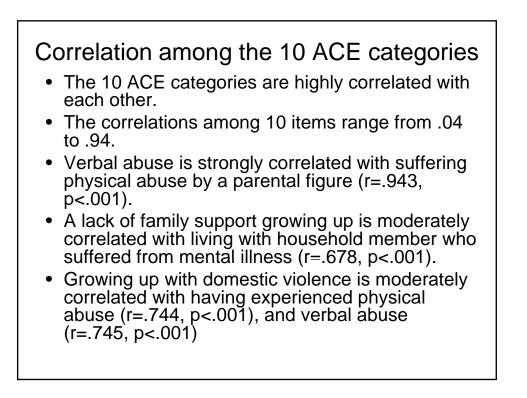










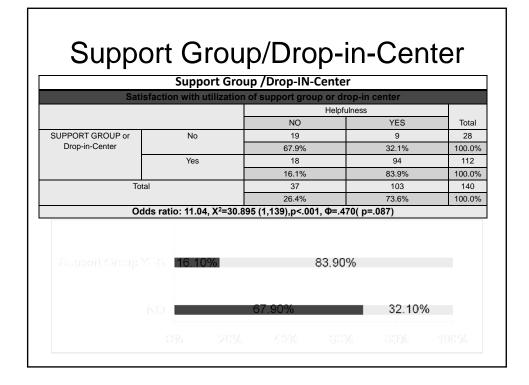


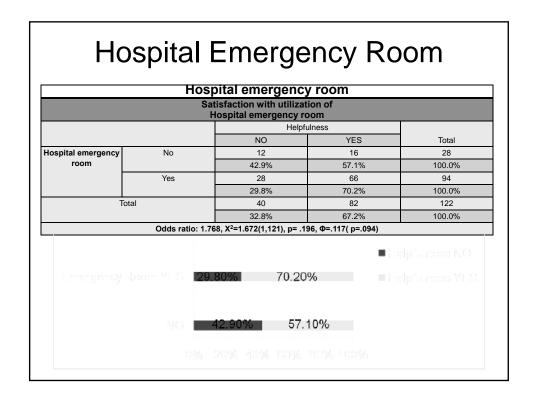
#### Correlation among the 10 ACE categories

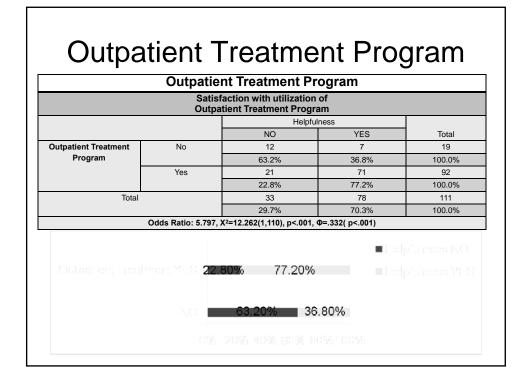
- Emotional Fear is strongly correlated with other categories (ranging from .54 to .94), except incarceration (.0829).
- Physical Abuse and Sexual Abuse are moderately correlated with other categories (ranging from .37 to .74, from .35 to .53 relatively), except incarceration (.1816, .1676 relatively)

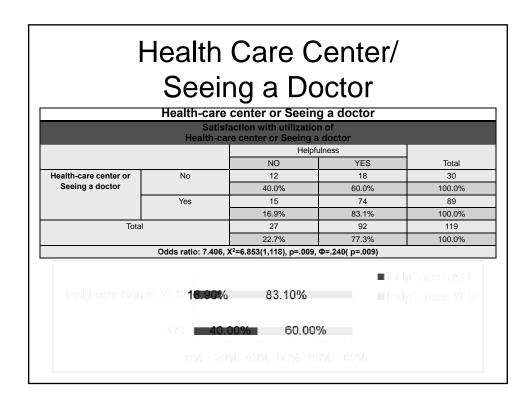
#### Satisfaction Survey: Service Utilization History

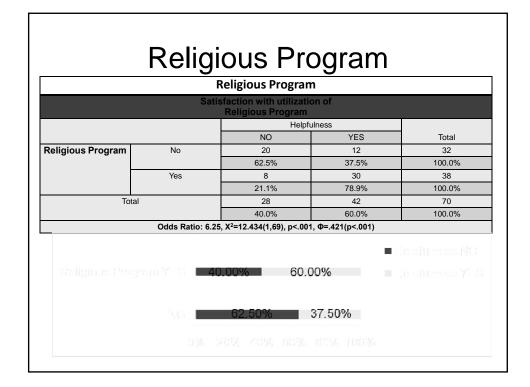
- There is association between service utilization history and their satisfaction towards different service programs
- Participants indicated that each service for problems with emotions, nerved or substance use was helpful.
- Support group / Drop-in-Center program, Outpatient Treatment Program, Health-care center or Seeing a doctor, Religious program and Jail program are moderately associated with satisfaction toward each service program among homeless people.











Jail Program						
Satisfaction with utilization of Jail Program						
		Helpf				
		NO	YES	Total		
Jail Program	No	19	5	24		
		79.2%	20.8%	100.0%		
	Yes	14	26	40		
		35.0%	65.0%	100.0%		
Total		33	31	64		
		51.6%	48.4%	100.0%		
	Odds Ratio: 7.06	6, X <sup>2</sup> =11.716 (1,63), p=.00	1, Φ=.428(p<.001)	•		
				ptunces NO		
	35.00%	65.00%				
	00.0010	00.0070				

